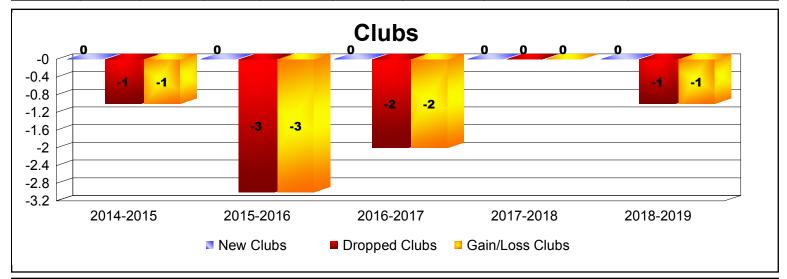
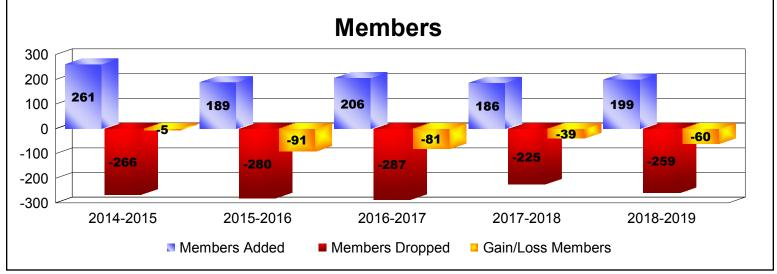
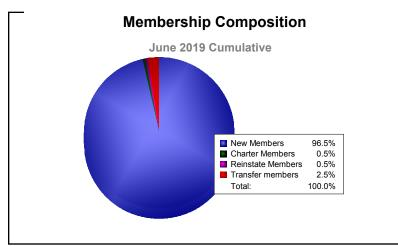
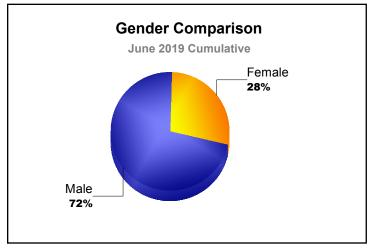
District 106 B As of June 2019 Cumulative

Year	New Clubs	Dropped Clubs	Gain/ Loss Clubs	New Members	Charter Members	Reinstate Members	Transfer Members	Total Member Added	Total Members Dropped	Gain/ Loss Members
2014-2015	0	-1	-1	222	9	5	25	261	-266	-5
2015-2016	0	-3	-3	181	2	1	5	189	-280	-91
2016-2017	0	-2	-2	199	1	0	6	206	-287	-81
2017-2018	0	0	0	177	1	0	8	186	-225	-39
2018-2019	0	-1	-1	192	1	1	5	199	-259	-60
Average	0	-1	-1	194	3	1	10	208	-263	-55









MBR0065 Page 1 of 1 10/3/2019 3:08:03PM